Student Satisfaction Survey 2022-23

Student Satisfaction Survey (SSS) is one of the obligatory criteria set by National Assessment and Accreditation Council (NAAC). It is also a pre qualifier for Assessment and Accreditation of the institution. From 2017 onwards the NAAC has endeavored to carry out a Student Experience Survey, the results of which will go into the accreditation process.

Student Satisfaction Survey (SSS) regarding Teaching Learning & Evaluation was conducted during the month of February 2024 among the students through online mode by sending the Google form link to student's whatsApp groups. The questionnaire has been framed based on NAAC guidelines, containing 20 objective based questions and rated on five point scale from 0 to 4. Highest positive response is rated as '4' and the lowest negative response is rated as '0' and received 300 responses from the students. These responses were analyzed by the feedback committee and reported to the head of the institute. The observations of SSS are as follows:

- > Students were highly satisfied with the teaching learning outcome based on curriculum which includes continuous evaluation and assessment of students throughout the semester.
- ➤ Majority of the Students have expressed highly satisfaction over the syllabus completion in the class and laboratory experiments.
- > Students were responded positively towards teacher's preparation, communication, use of appropriate teaching pedagogy and fairness of internal evaluation.
- > Students have expressed satisfaction over the illustrations of teachers for explaining Concepts through ICT tools.

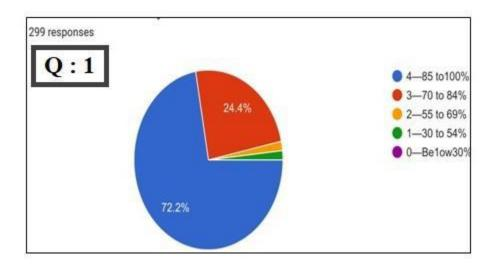
The SSS has also pointed out few areas where the college/ teachers/ departments do have scope for enhancement in quality of education. They are as follows:

- Institute needs to promote internship, student exchange and field visit opportunities.
- ➤ Enhance use of advanced ICT based teaching and equip laboratories with multiple copies of small instruments
- ➤ Active mentorship especially for career guidance.
- ➤ Guidance and workshops on competitive exams like JAM, PGCET, and PG entrance.

STUDENTS SATISFACTORY SURVEY 2022-23

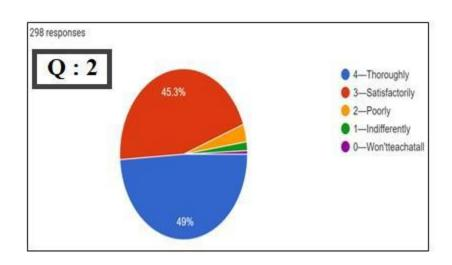
1. How much of the syllabus was covered in the class?

Rating	4	3	2	1	0
Grading	85 - 100%	70 - 84%	55 - 69%	30 – 54%	Below 30%
Responses	216	73	5	5	-
Percentage	72.2%	24.4%	1.7%	1.7%	-



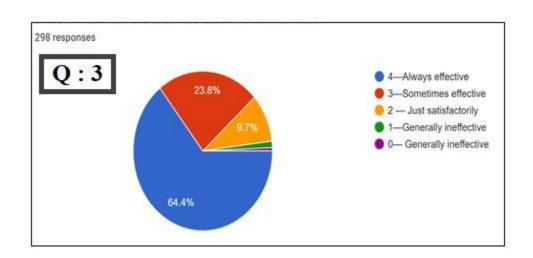
2. How well did the teachers prepare for the classes?

Rating	4 Thoroughly	3 Satisfactorily	2 Poorly	1 Indifferently	0 Won't
Responses	146	135	10	5	Teach at all 2
Percentage	49%	45.3%	3.4%	1.7%	0.7%



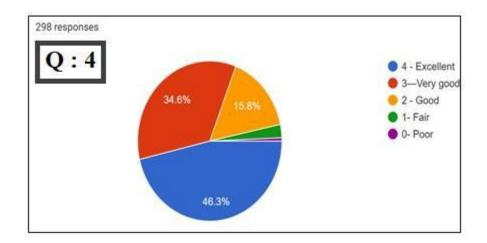
3. How well were the teachers able to communicate?

Rating	4 Always Effective	3 Sometimes	2 Just	1 Generally	0 Very poor
		effective	Satisfactorily	Ineffective	Communication
Responses	192	71	29	4	2
Percentage	64.4%	23.8%	9.7%	1.3%	0.7%



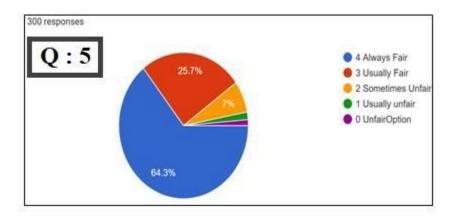
4. The teacher's approach to teaching can best be described as

Rating	4	4 3		1	0
	Excellent	Very Good	Good	Fair	poor
Responses	138	103	47	8	2
Percentage	46.3%	34.6	15.8	2.7	0.7



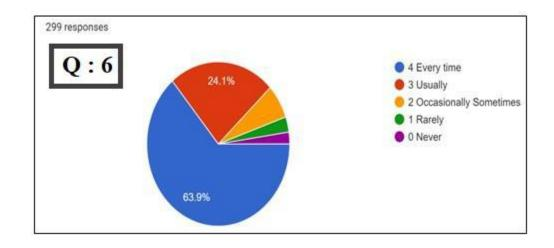
5. Fairness of the internal evaluation process by the teachers

Rating	4 Always Fair	3Usually Fair	2 Sometimes Unfair	1 Usually unfair	0 Unfair
Responses	193	77	21	5	4
Percentage	64.35%	25.7%	7%	1.7%	1.3%



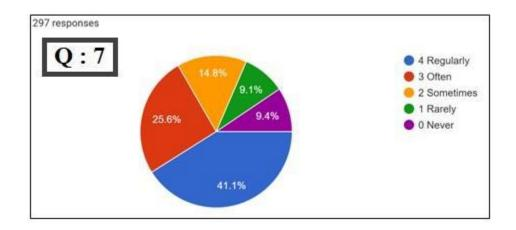
6. Was your performance in assignments discussed with you?

Rating	4 Every time	3 Usually	Occasionally	1 Rarely	0 Never
Responses	191	72	Sometimes 20	9	7
Percentage	63.9%	24.1%	6.7%	3%	2.3%



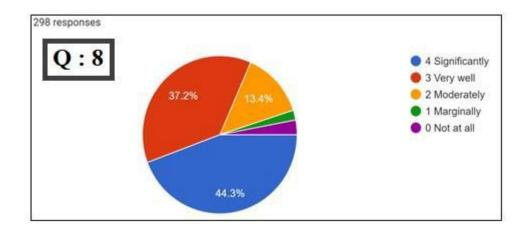
7. The institute takes active interest in promoting internship, student exchange, field visit opportunities for students.

Rating	4 Regularly	3 Often	2 Sometimes	1 Rarely	0 Never
Responses	122	76	44	27	28
Percentage	41.1%	25.6%	14.8%	9.1%	9.4%



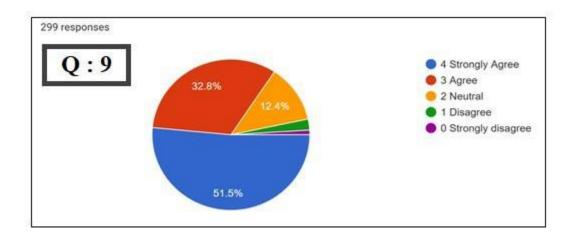
8. The teaching and mentoring process in your institution facilitates you in cognitive, social and emotional growth.

Rating	4 Significantly	3 Very well	2 Moderately	1 Marginally	0 Not at all
Responses	132	111	40	6	9
Percentage	44.3%	37.2%	13.4%	2%	3%



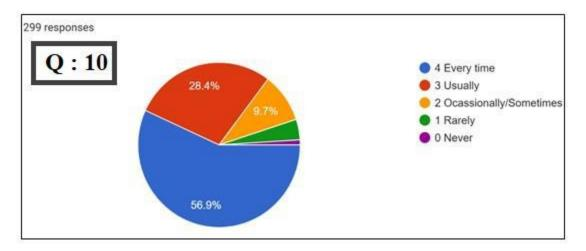
9. The institution provides multiple opportunities to learn and grow.

Rating	4 Strongly Agree	3 Agree	2 Neutral	1 Disagree	0 Strongly disagree
Responses	154	98	37	7	2
Percentage	51.5%	32.8%	12.4%	2.3%	1%



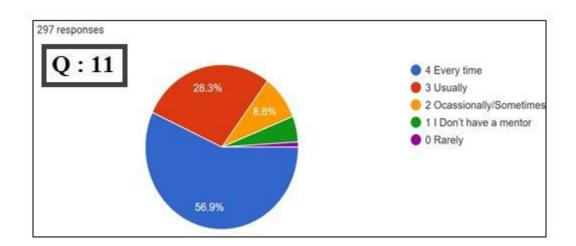
10. Teachers inform you about your expected competencies, course outcomes and programme outcomes.

Rating	4	3	2	1	0
	Every time	Usually	Occasionally/Sometimes	Rarely	Never
Responses	170	85	29	12	2
Percentage	56.9%	28.4%	9.7%	4%	1%



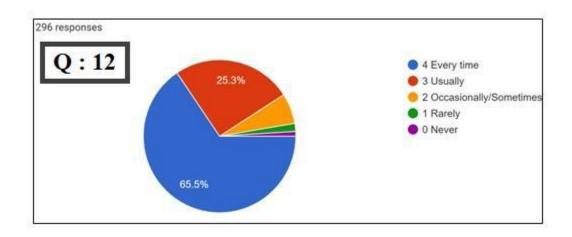
11. Your mentor does a necessary follow-up with an assigned task to you.

Rating	4 Every time	3 Usually	2 Occasionally/Sometimes	1 Don't have a mentor	0 Rarely
Responses	169	84	26	15	2
Percentage	56.9%	28.3%	8.8%	5%	1%



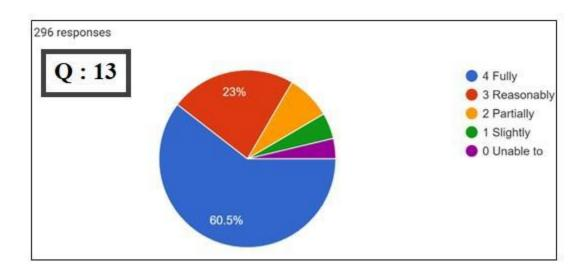
12. The teachers illustrate the concepts through examples and applications.

Rating	4	3	2	1	0
	Every time	Usually	Occasionally/Sometimes	Don't have a mentor	Rarely
Responses	194	75	19	5	3
Percentage	65.5%	25.3%	6.4%	1.7%	1%



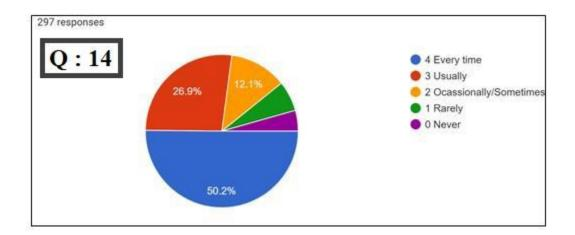
13. The teachers identify your strengths and encourage you with providing right level of challenges.

Rating	4 Fully	3	2 Partially	1 Slightly	0
		Reasonably			Unable to
Responses	179	68	24	14	11
Percentage	60.5%	23%	8.1%	4.7%	3.7%



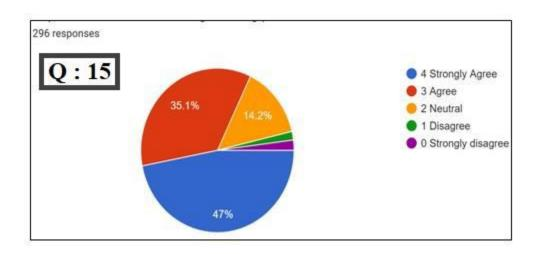
14. Teachers are able to identify your weaknesses and help you to overcome them.

Rating	4	3	2	1	0
	Strongly	Agree	Neutral	Disagree	Strongly
	Agree				disagree
Responses	149	80	36	19	13
Percentage	50.2%	26.9%	12.1%	6.4%	4.4%



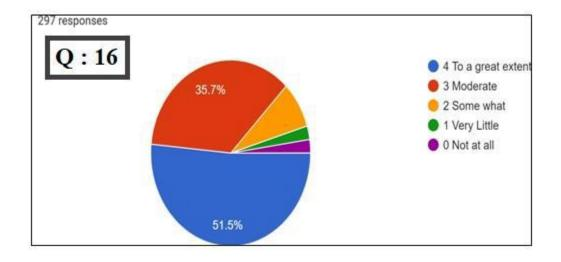
15. The institution makes effort to engage students in the monitoring, review and continuous quality improvement of the teaching learning process.

Rating	4	3	2	1	0
	Strongly	Agree	Neutral	Disagree	Strongly
	Agree				disagree
Responses	139	104	42	5	6
Percentage	47%	35%	14.2%	1.7%	2%



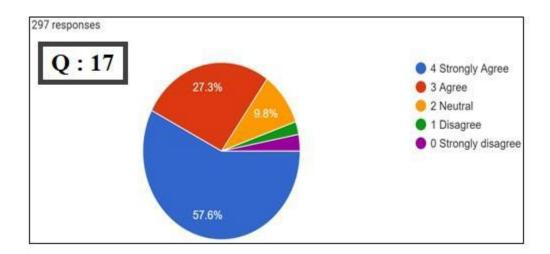
16. The institute/ teachers use student centric methods, such as experiential learning, participative learning and problem solving methodologies for enhancing learning experiences.

Rating	4	3	2	1	0
	To a great	Moderate	Some what	Very Little	Not at all
	extent				
Responses	153	106	24	7	7
Percentage	51.1%	35.7%	8.1%	2.4%	2.4%



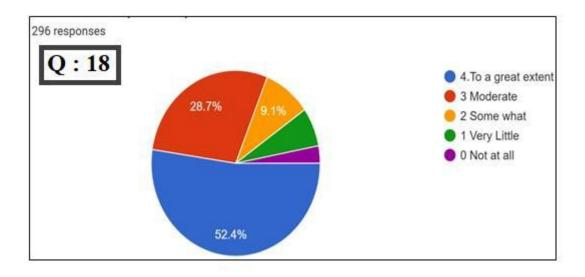
17. Teachers encourage you to participate in extracurricular activities

Rating	4 Strongly	3 Agree	2 Neutral	1 Disagree	0 Strongly
	Agree				disagree
Responses	171	81	29	7	9
Percentage	57.6%	27.3%	9.8%	2.4%	3%



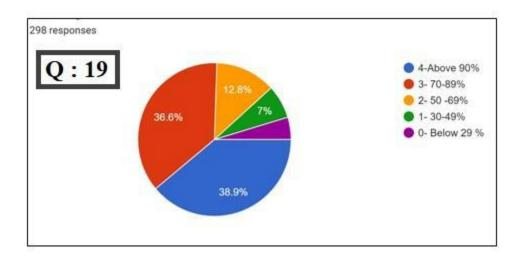
18. Efforts are made by the institute/ teachers to inculcate soft skills, life skills and employability skills to make you ready for the world of work.

Rating	4	3	2	1	0
	To a great	Moderate	Some what	Very Little	Not at all
	extent				
Responses	155	85	27	20	9
Percentage	52.4%	28.7%	9.1%	6.8%	3%



19. What percentage of teachers use ICT tools such as LCD projector, Multimedia, etc. while teaching.

Rating	4	3	2	1	0
Grading	Above 90%	70-89%	50 -69%	30-49%	Below 29 %
Responses	116	109	38	21	4
Percentage	38.9%	36.6%	12.8%	7%	4.7%



20. The overall quality of teaching-learning process in your institute is very good.

Rating	4 Strongly Agree	3 Agree	2 Neutral	1 Disagree	0 Strongly disagree
Responses	167	94	27	7	3
Percentage	56%	31.5%	9.1%	2.3%	1%

